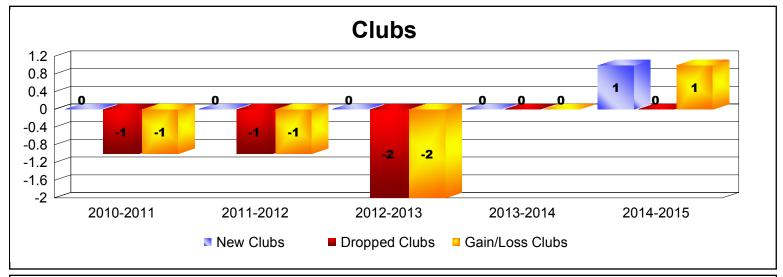
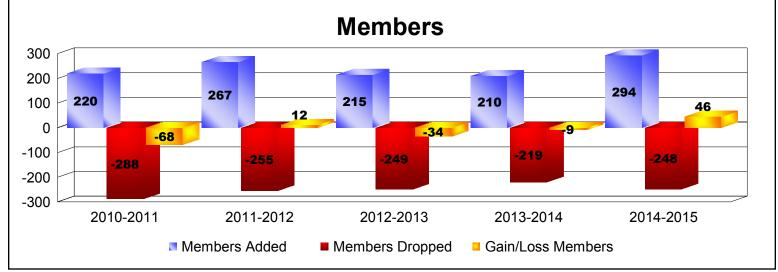
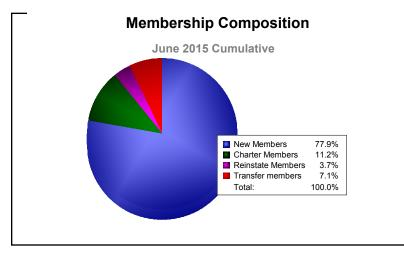
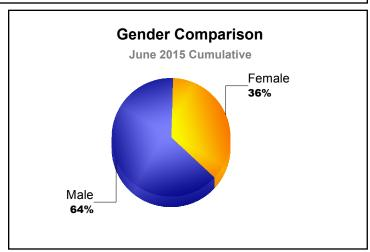
District 201Q3 As of June 2015 Cumulative

Year	New Clubs	Dropped Clubs	Gain/ Loss Clubs	New Members	Charter Members	Reinstate Members	Transfer Members	Total Member Added	Total Members Dropped	Gain/ Loss Members
2010-2011	0	-1	-1	190	0	5	25	220	-288	-68
2011-2012	0	-1	-1	225	0	8	34	267	-255	12
2012-2013	0	-2	-2	183	1	5	26	215	-249	-34
2013-2014	0	0	0	178	1	8	23	210	-219	-9
2014-2015	1	0	1	229	33	11	21	294	-248	46
Average	0	-1	-1	201	7	7	26	241	-252	-11









MBR0065 Page 1 of 1 7/23/2015 9:09:17AM